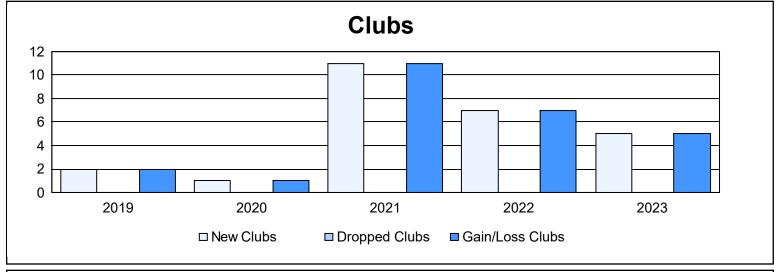
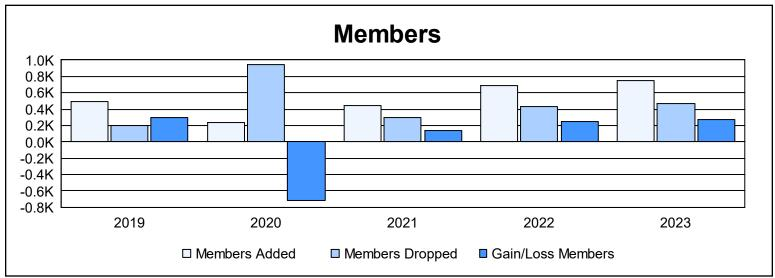
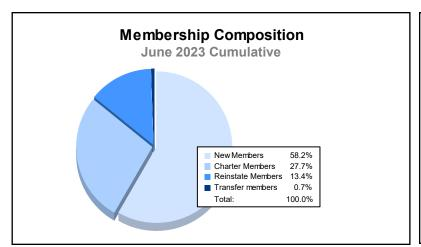
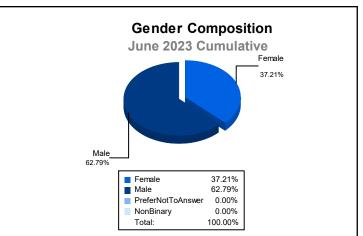
District 3232B3 As of June 2023 Cumulative

Year	New Clubs	Dropped Clubs	Gain/ Loss Clubs	New Members	Charter Members	Reinstate Members	Transfer Members	Total Member Added	Total Members Dropped	Gain/ Loss Members
2018-2019	2	0	2	389	92	13	0	494	198	296
2019-2020	1	0	1	63	26	134	8	231	944	-713
2020-2021	11	0	11	192	247	5	2	446	302	144
2021-2022	7	0	7	506	146	13	17	682	436	246
2022-2023	5	0	5	433	206	100	5	744	474	270
Average	5	0	5	317	143	53	6	519	471	49









MBR0065 Page 2 of 2 5/10/2024 0:29:37PM